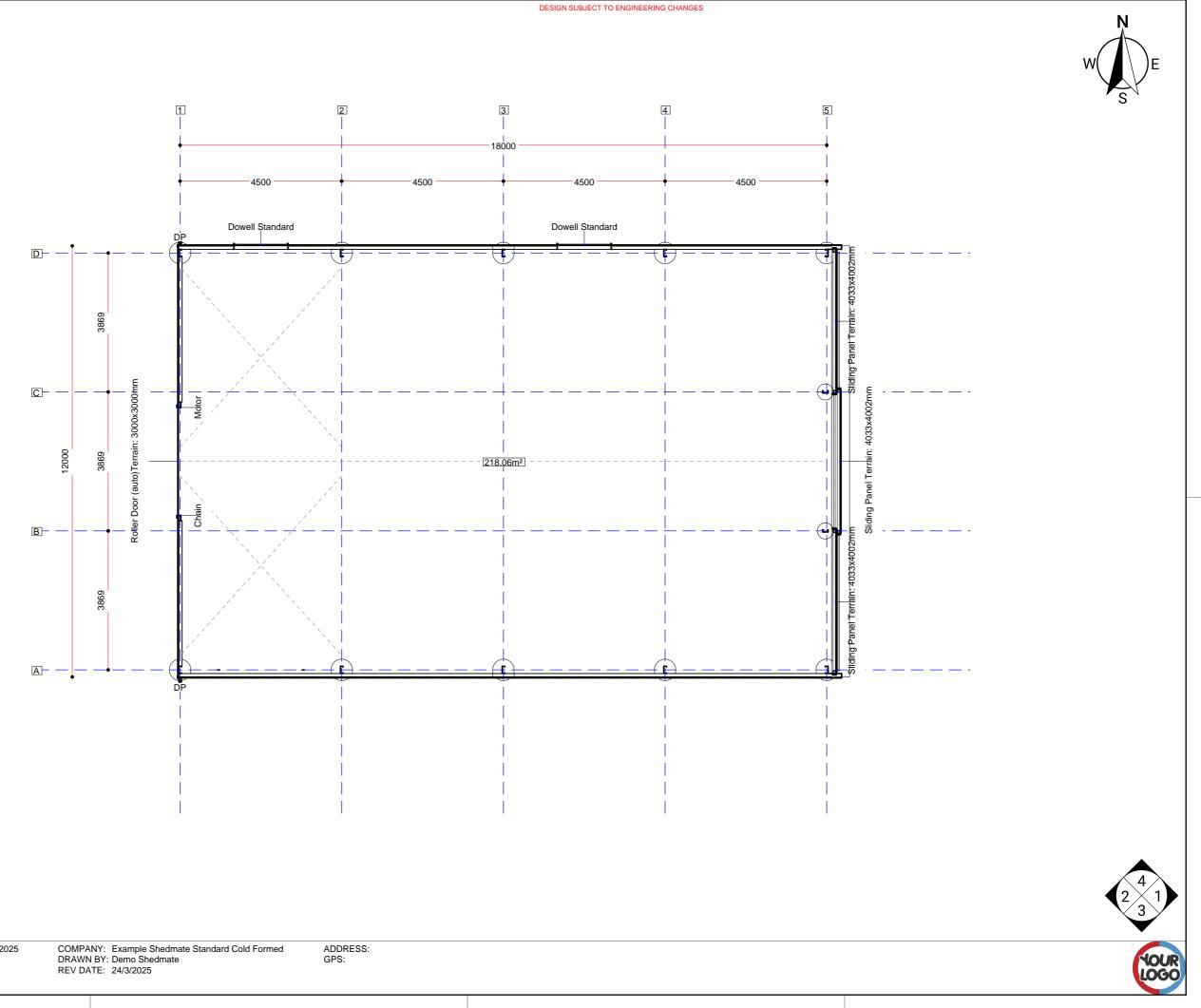


JOB: SMTRAINING-SAMPLE-10-DRAFT-3-2025 CLIENT: SAMPLE SM-TRAINING SHEET: View 3D COMPANY: Example Shedmate Standard Cold Formed DRAWN BY: Demo Shedmate REV DATE: 24/3/2025



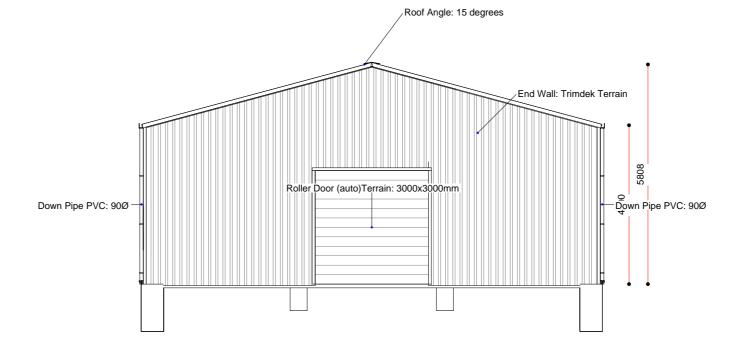




SMTRAINING-SAMPLE-10-DRAFT-3-2025 SAMPLE SM-TRAINING Floor Plan JOB: CLIENT: SHEET:



DESIGN SUBJECT TO ENGINEERING CHANGES



 JOB:
 SMTRAINING-SAMPLE-10-DRAFT-3-2025

 CLIENT:
 SAMPLE SM-TRAINING

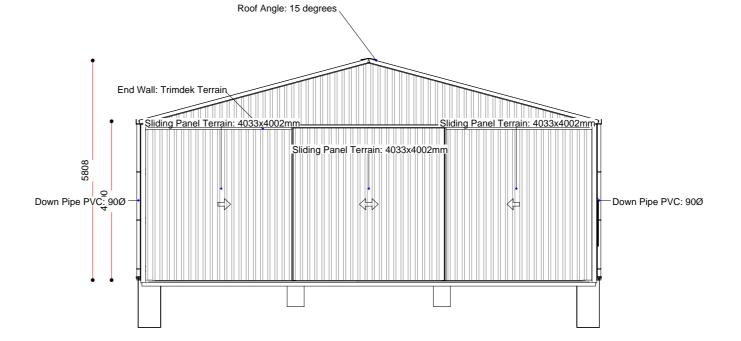
 SHEET:
 Front Elevation (1)

COMPANY: Example Shedmate Standard Cold Formed DRAWN BY: Demo Shedmate REV DATE: 24/3/2025



Print on A3 for correct scale | All measurements in millimeters

DESIGN SUBJECT TO ENGINEERING CHANGES



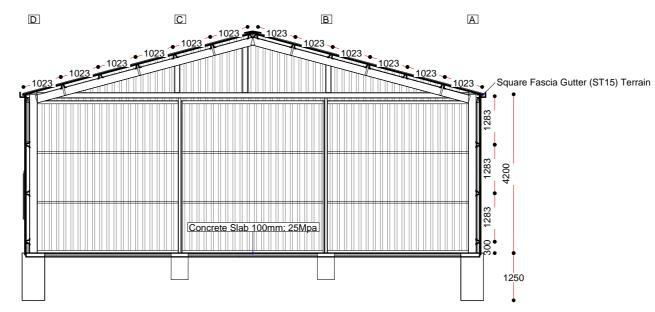
 JOB:
 SMTRAINING-SAMPLE-10-DRAFT-3-2025

 CLIENT:
 SAMPLE SM-TRAINING

 SHEET:
 Back Elevation (2)

COMPANY: Example Shedmate Standard Cold Formed DRAWN BY: Demo Shedmate REV DATE: 24/3/2025

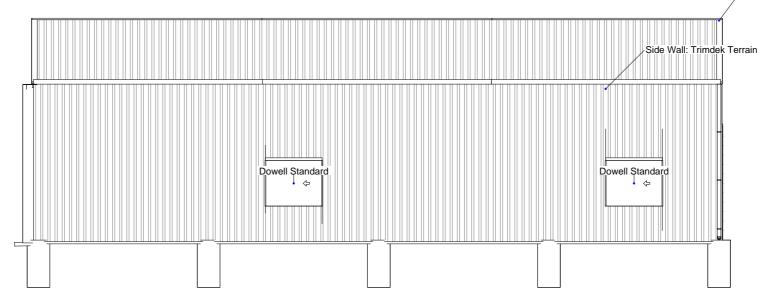




SMTRAINING-SAMPLE-10-DRAFT-3-2025 SAMPLE SM-TRAINING Section JOB: CLIENT: SHEET:

COMPANY: Example Shedmate Standard Cold Formed DRAWN BY: Demo Shedmate REV DATE: 24/3/2025



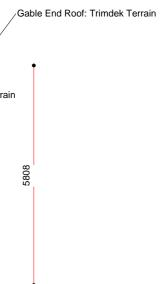


 JOB:
 SMTRAINING-SAMPLE-10-DRAFT-3-2025

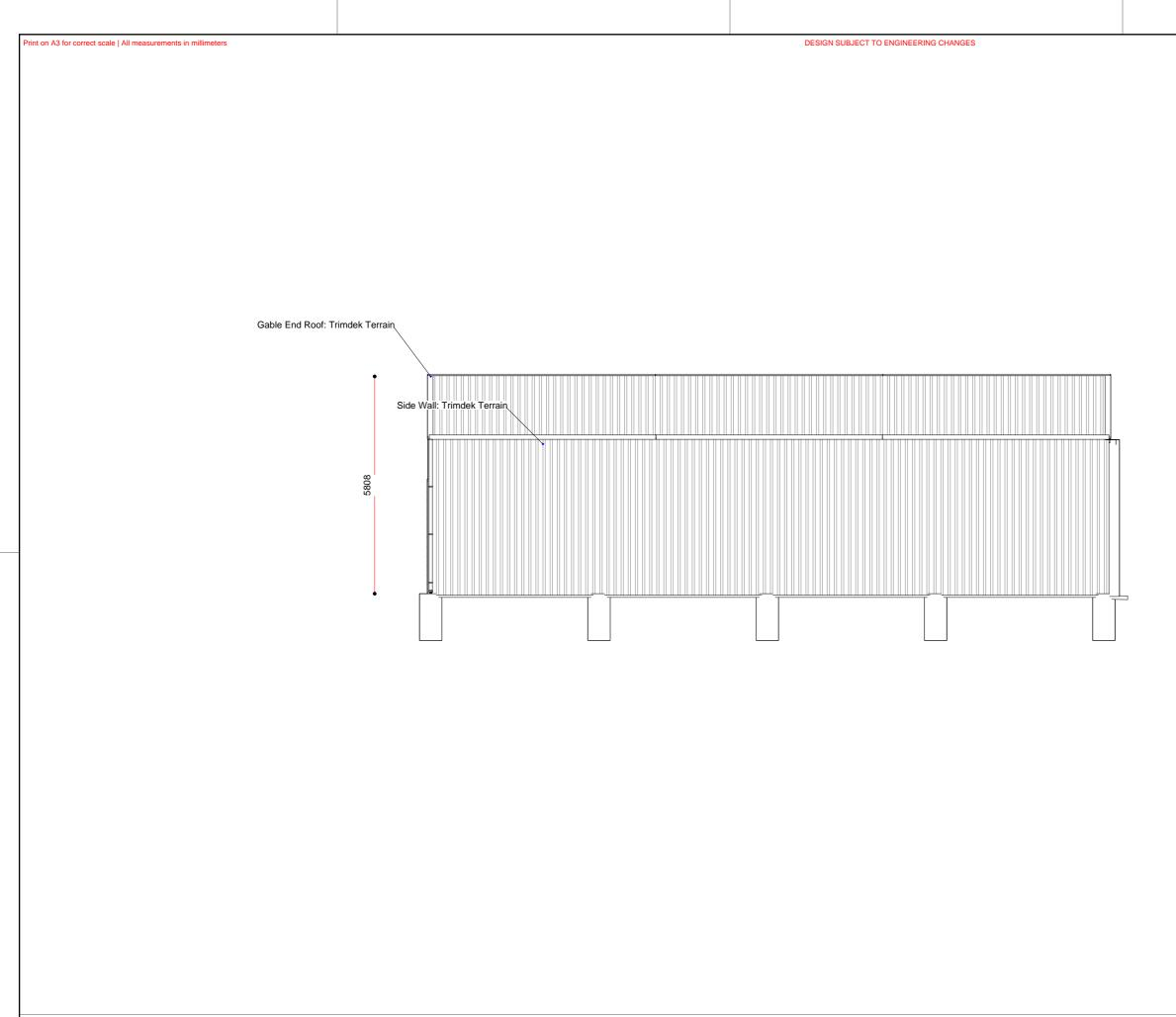
 CLIENT:
 SAMPLE SM-TRAINING

 SHEET:
 Right Elevation (3)

COMPANY: Example Shedmate Standard Cold Formed DRAWN BY: Demo Shedmate REV DATE: 24/3/2025



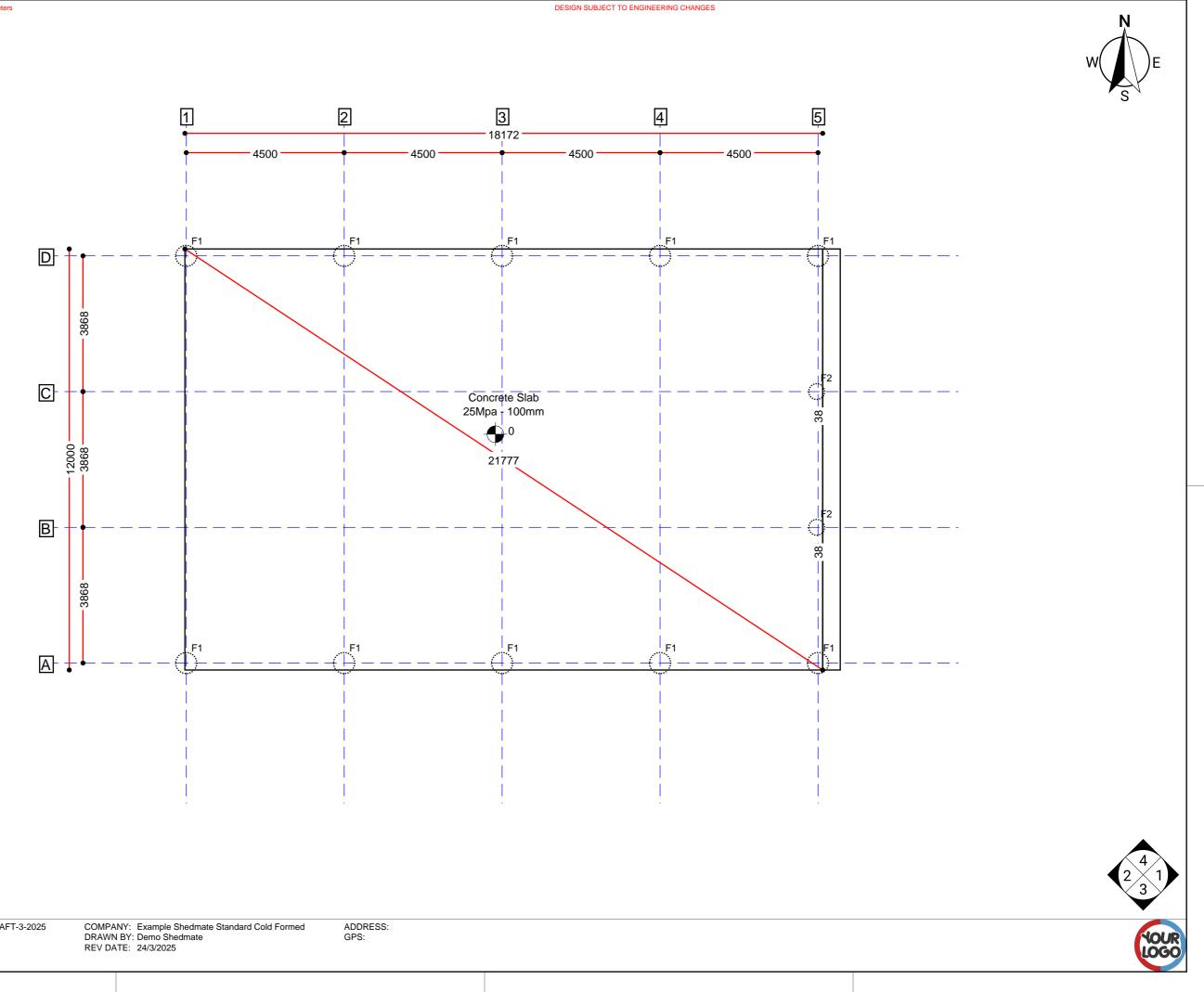




JOB:SMTRAINING-SAMPLE-10-DRAFT-3-2025CLIENT:SAMPLE SM-TRAININGSHEET:Left Elevation (4)

COMPANY: Example Shedmate Standard Cold Formed DRAWN BY: Demo Shedmate REV DATE: 24/3/2025





FOOTING LEGEND: F1: 600øx1250mm x10 F2: 450øx700mm x2

SMTRAINING-SAMPLE-10-DRAFT-3-2025 SAMPLE SM-TRAINING BASIC CONCRETE PLAN JOB: CLIENT: SHEET: